


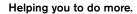
L180H HIGH-LIFT

Volvo Wheel Loaders 33-34 t 334 hp



A passion for performance

At Volvo Construction Equipment, we're not just coming along for the ride. Developing products and services that raise productivity – we are confident we can lower costs and increase profits for industry experts. Part of the Volvo Group, we are passionate about innovative solutions to help you work smarter – not harder.



Doing more with less is a trademark of Volvo Construction Equipment. High productivity has long been married to low energy consumption, ease of use and durability. When it comes to lowering life-cycle costs, Volvo is in a class of its own.

Designed to fit your needs.

There is a lot riding on creating solutions that are suited to the particular needs of different industry applications. Innovation often involves high technology – but it doesn't always have to. Some of our best ideas have been simple, based on a clear and deep understanding of our customers' working lives.





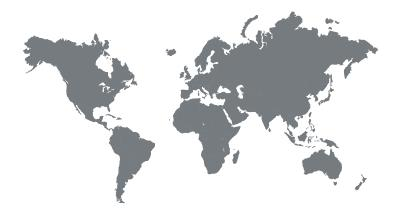
You learn a lot in 180 years.

Over the years, Volvo has advanced solutions that have revolutionized the use of construction equipment. No other name speaks Safety louder than Volvo. Protecting operators, those around them and minimizing our environmental impact are traditional values that continue to shape our product design philosophy.

We're on your side.

We back the Volvo brand with the best people. Volvo is truly a global enterprise, one that is on standby to support customers quickly and efficiently – wherever they are.

We have a passion for performance.













Volvo Trucks

Renault Truck

































Volvo Penta

Volvo Financial Services

UD Trucks

Volvo Construction Equipment



Sky-high productivity.

Lift higher and reach further with the L180H HL and Volvo's range of grapples. Designed for log handling, this purpose-built machine allows you to stack higher and load faster – increasing productivity and profitability. Get the job done with Volvo.

Boom Suspension System

The standard Boom Suspension System (BSS) boosts productivity by absorbing shock and reducing the bounce that occurs when operating on rough ground. This enables faster and more comfortable work cycles and increases machine life.



Log pusher

The log pusher helps to increase stack height by up to 30% (1-1.5 m) while increasing productivity and operating efficiency. Store more timber and push logs further onto the pile to increase space. For comfort and safety, the log pusher is operated by two push buttons in front of the hydraulic control levers.





Grapple with rotator unit

For ease of use when placing and picking up logs from the middle of the stack, or when operating over uneven terrain, the grapple with rotator unit and built in shock absorbers can be rotated and tilted. The grapple-tilt cylinder has an integrated damping function which effectively counteracts swaying and provides better control of the load.

Loaded with efficiency.

The new L180H HL is a purpose-built, high-lift wheel loader designed by Volvo Construction Equipment for log handling. Loaded with innovations and fuel-saving features, this machine works in the most efficient and productive way. One example of this is Volvo's unique OptiShift technology which reduces fuel consumption by up to 18% and increases machine performance.

Reverse By Braking (RBB)

RBB is ideal for short cycle or truck loading applications. When the operator changes direction the Volvo patented RBB function senses the loader's direction and slows the machine by applying the service brakes automatically. This increases fuel efficiency, improves operator comfort and increases machine lifetime.





Eco pedal

Volvo's unique eco pedal applies mechanical push-back force when the accelerator is used excessively and engine rpm is about to exceed the economic operating range. This encourages the operator to ease off the throttle, reducing fuel consumption.

Intelligent hydraulics

Volvo's load-sensing hydraulics supply power to the hydraulic functions according to demand, lowering fuel consumption. The powerful system ensures fast response for shorter cycle times while delivering smooth operation through superior control of both the load and the attachment.







New levels of reliability.

Experience top to bottom quality with the Volvo L180H HL. Featuring proven, advanced technology including the premium Volvo engine, this dependable machine has been built to last. With reliability you can count on, trust Volvo to help you reach new levels of uptime.

Volvo engine

Featuring advanced technology and built on decades of experience, the powerful Volvo engine delivers high performance and low fuel consumption. The water cooled turbocharger increases engine life and performance.



Contronic and electronic systems

The machine's electronics support preventive maintenance and diagnostics for maximum uptime. Waterproof sealed connectors protect your machine's reliability and increase its longevity.

Cooling on demand

The hydraulically-driven, electronically controlled cooling fan regulates the temperature of vital components. It automatically activates only when it's needed – reducing fuel consumption and noise. The standard reversible functionality – which blows air in the opposite direction – allows self-cleaning of the cooling units.





Axle oil cooling

The standard axle oil cooling system cools down axles and reduces oil changing intervals for maximum uptime and less service downtime.

Innovative access.

Access greater uptime and spend longer working with the L180H HL. With a tilting cab and an electrically activated, wide-opening engine hood, it's easy to see that this machine has been designed for quick and easy service and maintenance checks. Get the most out of each working day with Volvo.

Maintenance-free batteries

Two heavy-duty, maintenance-free 12V batteries in series provide a 24V electrical system. The batteries are located in a well-sealed compartment on the right side of the machine.



Lubrication system

The standard automatic lubrication system controls greasing when the machine is in operation, resulting in more uptime and reduced maintenance. The operator can alter the lubrication cycle to suit the application.





Engine access

Electrically activated, the wide-opening engine hood allows quick and easy service access to the engine and components for maximum uptime.



Maintaining a smooth operation

Enjoy peace-of-mind for maximum machine uptime with the rear axle design. The sealed oscillation pins cradle keeps the grease in and the dirt out, keeping components greased for up to 8,000 hours so you can rely on reduced overall service time and costs.



High-lift arm system

Volvo's high-lift arm system is designed for high stacking and long reach – allowing you to increase productivity and maximize your timber yard.

Grapple with rotator unit

The grapple can be tilted and rotated for easy placement and pick-up of logs from anywhere in the stack.

Fire suppression system

For added safety, the optional fire suppression system consists of up to 16 nozzles that are automatically activated inside the engine compartment when excessive heat is detected.

OptiShift

Volvo's OptiShift technology reduces fuel consumption by up to 18%, increases operator comfort and reduces stress in the drivetrain.

Boom Suspension System (BSS)

The BSS boosts productivity by up to 20% by absorbing shock and reducing the bouncing that occurs when operating at speed on rough terrain.

Powertrain

The ideally-matched, all-Volvo powertrain has been built to work together in perfect harmony – ensuring optimized performance.



Set your targets higher.

Volvo cab

Volvo's industry-leading, certified ROPS/FOPS cab features ergonomically placed controls, low internal noise levels, vibration protection and ample storage space.

Tilting cab

The cab can be tilted in two positions – 30° and 70° – for improved service and maintenance access. This leads to more uptime and increased machine availability.

Volvo engine

The Volvo engine delivers high performance and low fuel consumption.

Easy service access

Electrically activated, wide-opening engine hood allows quick and easy service access to the engine compartment.

Reversible cooling fan

The cooling fan automatically activates only when it's needed to regulate the temperature of components. The reversible functionality allows for self-cleaning of the cooling units.

Intelligent hydraulics

Volvo's load-sensing hydraulics supply power to the hydraulic functions according to demand, lowering fuel consumption.






Unparalleled operator comfort.

Volvo's industry-leading cab provides operators with the most effective workplace in the business. Featuring ample leg room, easy to access controls and built in safety, it's clear to see that the cab has been designed with productivity in mind. But don't just take our word for it, step inside and take a look for yourself.

Visibility

Volvo offers a variety of options to improve safety and visibility when working in the dark. This includes reflectors which follow the contour of the machine, LED entrance lights illuminating the cab for safe entry/exit and additional LED work lamps to increase visibility around the machine. All machine lights are available as LED through Volvo's light packages, which increases lifetime of the light and saves energy.





Cab air filter

The cab air intake is located high on the machine, where air is cleanest. The easy-to-replace pre-filter separates coarser dust and particles before the air passes through the main filter and finally enters the cab. Volvo's industry-leading design allows 90% of the cab air to be recirculated through the main filter for continuous dust removal.



Fire suppression system

For added safety, the optional fire suppression system consists of up to 16 nozzles that are automatically activated inside the engine compartment if excessive heat is detected. The system has been rigorously tested and is purpose built for Volvo wheel loaders. It is a semi-automatic system which also can be manually activated both inside and outside the cab.

Adding value to your business.

Being a Volvo customer means having a complete set of services at your fingertips. Volvo can offer you a long-term partnership, protect your revenue and provide a full range of customer solutions using high quality parts, delivered by passionate people. Volvo is committed to increasing the positive return on your investment and maximising uptime.

Complete Solutions

Volvo has the right solution for you. So why not let us provide all your needs throughout the whole life cycle of your machine? By listening to your requirements, we can reduce your total cost of ownership and increase your revenue.



Genuine Volvo Parts

Our attention to detail is what makes us stand out. This proven concept acts as a solid investment in your machine's future. Parts are extensively tested and approved because every part is vital for uptime and performance. Only by using Genuine Volvo Parts, can you be sure that your machine retains the renowned Volvo quality.

CareTrack

CareTrack gives you access to a wide range of machine monitoring information designed to save you time and money. Reduce fuel costs, optimize machine and operator performance and proactively manage service and maintenance to maximize uptime.





Service Network

In order to respond to your needs faster, a Volvo expert is on their way to your job site from one of our Volvo facilities. With our extensive infrastructure of technicians, workshops and dealers, Volvo has a comprehensive network to fully support you using local knowledge and global experience.



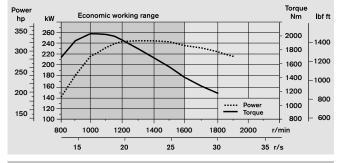
Volvo L180H High-Lift in detail.

Engine

V-ACT Stage II, 13 liter, 6-cylinder straight turbocharged diesel engine with 4 valves per cylinder, overhead camshaft and electronically controlled unit injectors. The engine has wet replaceable cylinder liners and replaceable valve guides and valve seats. The throttle applications is transmitted electrically from the throttle pedal or the optional hand throttle.

Air cleaning: Two-stage: - primary filter -secondary filter. **Cooling system**: Hydraulically driven radiator cooling fan.

Engine		D13F
Max power at	r/s (r/min)	21.7 - 23.3 (1 300 - 1 400)
SAE J1995 gross	kW / hp	246 / 334
ISO 9249, SAE J1349 net	kW / hp	245 / 333
Max torque at	r/s (r/min)	16.7 (1 000)
SAE J1995 gross	Nm	2 030
ISO 9249, SAE J1349 net	Nm	2 024
Economic working range	r/min	800 - 1 600
Displacement	1	12.8



Brake system

Service brake: Volvo dual-circuit system with nitrogen-charged accumulators. Outboard-mounted fully hydraulic operated, fully sealed oil circulation-cooled wet disc brakes. The operator can select automatic declutch of the transmission when braking by a switch on the instrument panel.

Parking brake: Fully sealed, wet multi-disc brake built into the transmission. Applied by spring force, electro-hydraulic release with a switch on the instrument panel.

Secondary brake: Dual brake circuits with rechargeable accumulators. One circuit or the parking brake fulfills all safety requirements.

Standard: The brake system complies with the requirements of ISO 3450.

Number of brake discs per whe	eel (front)	1
Accumulators	1	$2 \times 10 + 1 \times 05$

Electrical system

Central warning system: Contronic electrical system with central warning light and buzzer for following functions: - Serious engine fault - Low steering system pressure - Over speed warning engine - Interruption in communication (computer fault) Central warning light and buzzer with the gear engaged for the following functions. - Low engine oil pressure - High engine oil temperature - High charge air temperature - Low coolant level - High coolant temperature - High crank case pressure - Low transmission oil pressure - High transmission oil temperature - Low brake pressure - Engaged parking brake - Fault on brake charging - Low hydraulic oil level - High hydraulic oil temperature - Overspeeding in engaged gear - High brake cooling oil temperature front and rear axles.

Voltage	V	24
Batteries	V	2 x 12
Battery capacity	Ah	2 x 170
Cold cranking capacity, approx	Α	1 000
Alternator rating	W/A	2 280 / 80
Starter motor output	kW	7.0

Drivetrain

Torque converter: Single-stage.

Transmission: Volvo countershaft transmission with single lever control. Fast and smooth shifting of gears with Pulse Width Modulation (PWM) valve. Torque converter with lockup. **Transmission:** Volvo Automatic Power Shift (APS) with fully automatic shifting 1-4 and mode selector with 4 different gear shifting programs, including AUTO.

Axles: Volvo fully floating axle shafts with planetary hub reductions and nodular iron axle housing. Fixed front axle and oscillating rear axle. 100% differential lock on the front axle.

Transmission	Volvo HTL 221		
Torque multiplicatio		1.856:1	
	1st gear	km/h	6.5
Maximum speed,	2nd gear	km/h	12.5
forward/reverse	3rd gear	km/h	26.0
	4th gear*	km/h	38.0
Measured with tires	•		800/65R29
Front axle/rear axle			AWB 40B
Rear axle oscillation	±	0	13
Ground clearance a	at 13° osc.	mm	610

^{*)} limited by ECU

Cab

Instrumentation: All important information is centrally located in the operator's field of vision. Display for Contronic 3.0 monitoring system. **Heater and defroster**: Heater coil with filtered fresh air and fan with auto and 11 speeds. Defroster vents for all window areas.

Operator's seat: Operator's seat with adjustable suspension and retractable seatbelt. The seat is mounted on a bracket on the rear cab wall. The forces from the retractable seatbelt are absorbed by the seat rails

Standard: The cab is tested and approved according to ROPS (ISO 3471), FOPS (ISO 3449). The cab meets with requirements according to ISO 6055 (Operator overhead protection - Industrial trucks) and SAE J386 ("Operator Restraint System").

Sound level in cab according to ISO 6396/SAE J2105					
LpA	dB(A)				
External sound level according	to ISO 6395/SAE J21	04			
LwA dB(A) 10					
Ventilation	m³/min	9			
Heating capacity	kW	16			
Air conditioning (optional)	kW	7.5			

Steering system

Steering system: Load-sensing, hydrostatic articulated steering. **System supply:** The steering system has priority feed from a load-sensing axial piston pump.

Steering cylinders: Two double-acting cylinders.

Cylinder bore	mm	100
Piston rod diameter	mm	60
Stroke	mm	525
Working pressure	MPa	21 ± 0.35
Maximum flow	l/min	252
Maximum articulation	±°	37

Service

Service accessibility: Large, easy-to-open hood covering whole engine department, electrically operated. Fluid filters and component breather air filters promote long service intervals. Possibility to monitor, log and analyze data to facilitate troubleshooting.

Fuel Tank	1	366
Engine coolant	1	55
Hydraulic oil tank	1	156
Transmission oil	1	48
Engine oil	1	50
Axle oil front/rear	I	46/55

Lift arm system

The Volvo high-lift arm system is a rugged and stabile in-house design, with optimized visibility throughout the work cycle. The new lift arm design gives increased lift height and the possibility to rotate the grapple 360 degrees fully open at top position. The lift height is 5.8 meters under closed grapple.

olo motoro andor ciocoa grappioi		
Lift cylinders		2
Cylinder bore	mm	140
Piston rod diameter	mm	110
Stroke	mm	2 220
Tilt cylinder		2
Cylinder bore	mm	140
Piston rod diameter	mm	70
Stroke	mm	691
Hydraulic system		

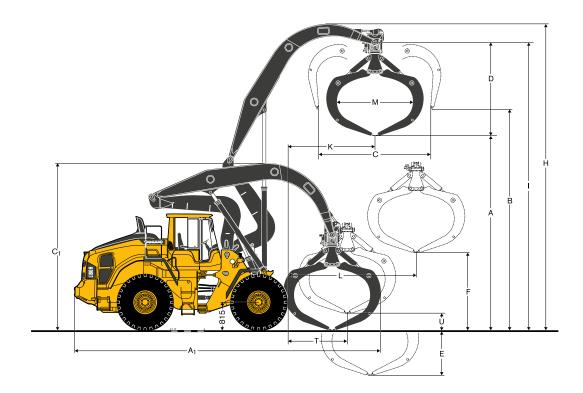
System supply: Two load-sensing axial piston pumps with variable displacement. The steering function always has priority from one of

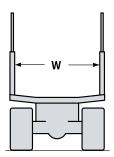
the pumps. **Valves**: Two main valves. Main valve 1: 2 spool control valve for lift- and tilt function. Main valve 2: 4 spool control valve for grapple,

grapple tilt, rotator and log pusher (extra equipment). **Filter:** Full flow filtration through 10 micron (absolute) filter cartridge

Filter: Full flow filtration through 10 micron (a	bsolute)	filter cartridge.
Working pressure maximum, pump 1	MPa	20
Working pressure maximum, pump 2	MPa	21
Pilot system	MPa	3.2 - 4.0
Lower, empty (top to bottom)	s	6

Specifications.

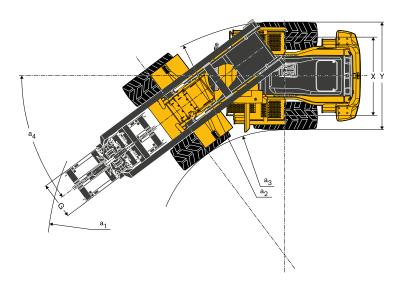




Note: When loading a vehicle, the log grapple's width (M-measure) should be 150 mm narrower compared to the distance between the "stakes" (W) on the vehicle.

Tires: 775/65 R29*

Rotating grapple, 360°, 3.2 m ² , 82127						
A_1	Grapple positioned lengthwise	mm	9 600			
	- with log pusher	mm	9 9 1 6			
A_{2}	Grapple tilted forward	mm	10 590			
C,	Grapple positioned lengthwise	mm	5 160			
C ₂	Grapple tilted forward	mm	4 760			
Н		mm	9 132			
I		mm	8 930			
K		mm	2 760			
L		mm	3 990			
Χ		mm	2 280			
Υ		mm	3 080			
a,		mm	7 630			
a_2		mm	6 840			
a_3		mm	3 830			
a_4		0	± 37			



		Timber		Timber Pulpwood			
		Len 5.0	•	Length Length 4.0 m 4.0 r			
Tires 775/65 R29*							
Grapple area	m ²	3.2	3.2	3.5	3.8	3.8	
Grapple weight	kg	1 880	2 050/1 960	2 150	2 020/1 940	2 210	
Working load	kg	8 800	8 600/8 700	8 500	8 600/8 700	8 500	
Α	mm	5 800	5 800	5 700	5 350	5 350	
В	mm	6 700	6 700	6 600	6 450	6 450	
C	mm	3 630	3 630	3 750	4 500	4 500	
D	mm	2 900	2 900	2 850	3 350	3 200	
E	mm	1 330	1 330	1 430	1 780	1 780	
F	mm	2 255	2 255	2 150	1 800	1 800	
G	mm	1 100	1 100/900	11	1 100/900	900	
M	mm	2 400	2 400	2 550	2 350	2 350	
Operating weight*	kg	33 600	33 800/33 700	33 700	33 760/33 680	34 030	
Shortwood (pulpwood)					X	X	
Timber		X	X	X			
Terminal handling		X	X	X	X	X	
Unloading/loading of vehicles		X	X	X	x/x	x/x	
Unloading against wall					X	X	
With hydraulic clamping arms			Х	X		X	
With triplex chain		Х			Х		
Order no.		91852	82127/82126	82128	94463/93607	82129	

^{*} Including liquid in rear tires. Optional liquid in front tires increases the weight by 1830 kg. The log pusher increases operating weight by 800 kg. Log pusher, order no. 84184.

Equipment.

STANDARD EQUIPMENT Service and maintenance Automatic lubrication system Engine oil remote drain and fill Transmission oil remote drain and fill Lubrication manifolds, ground accessible Pressure check connections: transmission and hydraulic, quick-connects Tool box, lockable Exhaust after-treatment system Two stage air cleaner, pre-cleaner, primary and secondary filter Indicator for coolant level Preheating of induction air Fuel pre-filter with water trap Fuel filter Crankcase breather oil trap Cranicase breather oil trap Exterior radiator air intake protection Electrical system 24 V, pre-wired for optional accessories Alternator 24V/80A/2280W Battery disconnect switch Fuel gauge Hour meter Electric horn Instrument cluster: Fuel level Diesel Exhaust Fluid/AdBlue level Transmission temperature Coolant temperature Instrument lighting Instrument lighting Lighting: Twin halogen front headlights with high and low beams Parking lights Double brake and tail lights Turn signals with flashing hazard light function Halogen work lights (2 front and 2 rear) Contronic monitoring system Monitoring and legits of machine data Monitoring and logging of machine data Contronic display Fuel consumption Diesel Exhaust Fluid/AdBlue consumption Ambient temperature Test function for warning and indicator lights Test function for warning and indicator lights Brake test Test function, sound level at max fan speed Warning and indicator lights: Battery charging Parking brake Warning and display message: Regeneration Engine coolant temperature Charge-air temperature Engine oil temperature Engine oil pressure Transmission oil temperature Transmission oil pressure Hydraulic oil temperature Brake pressure Parking brake applied Brake charging Overspeed at direction change Axle oil temperature Steering pressure Crankcase pressure Crankcase pressure Attachment lock open Safety Belt Warning Level warnings: Fuel level Diesel Exhaust Fluid/AdBlue level Engine oil level Engine coolant level Engine oil level Engine coolant level Transmission oil level Hydraulic oil level Washer fluid level

Washer fluid level
Engine torque reduction in case of malfunction indication:
High engine coolant temperature
High engine oil temperature
Low engine oil pressure
High crankcase pressure
High crankcase pressure
High charge-air temperature
Engine shutdown to idle in case of malfunction indication:
High transmission oil temperature
Slip in transmission clutches
Keynad background lit

Fully automatic gearshifting, 1-4
PWM-controlled gearshifting
Forward and reverse switch by hydraulic lever console
Indicator glass for transmission oil level
Differentials: Front, 100% hydraulic diff lock. Rear, conventional.

Dual brake circuits
Dual brake pedals Secondary brake system
Parking brake, electro-hydraulic
Brake wear indicators Oil cooler and filter front & rear axle Cab ROPS (ISO 3471), FOPS (ISO 3449) Single key kit door/start Acoustic inner lining Cigarette ighter, 24 V power outlet Lockable door Cab heating with fresh air inlet and defroster Fresh air inlet with two filters Automatic heat control Floor mat **Dual interior lights** Interior rear-view mirrors Dual exterior rear-view mirro Sliding window, right side Tinted windshield glass Retractable seatbelt (SAE J386) Adjustable steering wheel Storage compartment Document pocket Sun visor Beverage holder Windshield washer front and rear Windshield wipers front and rear Interval function for front and rear wipers Hydraulic system Hydraulic system

Main valve, double acting 2-spool with hydraulic pilots

Variable displacement axial piston pumps (3) for:

1 Working hydraulics, Pilot hydraulics and Brake system

2 Working hydraulics, Pilot hydraulics, Steering and Brake system

3 Cooling fan and Brake system

Electro-hydraulic servo controls

Electronic hydraulic lever lock

Automatic boom kick-out Automatic bucket positioner Double-acting hydraulic cylinders Indicator glass for hydraulic oil level Hydraulic oil cooler Boom suspension system External equipment Orange hand rails Fenders, front and rear Viscous cab mounts
Rubber engine and transmission mounts Vandalism lock
Vandalism lock prepared for
Engine compartment
Radiator grille Lifting eyes Tie-down eyes

Fabricated counterweight
Counterweight, pre-drilled for optional guards
Other equipment

Brake system

Counterweight, logging

OPTIONAL EQUIPMENT Service and maintenance Oil sampling valve Refill pump for grease to lube system Tool kit Wheel nut wrench kit CareTrack, GSM, GSM/Satellite Telematics, Subscription Engine Air pre-cleaner, cyclone type Air pre-cleaner, oil-bath type Air pre-cleaner, turbo type Engine auto shutdown Engine block heater 230V/110V Fuel fill strainer Fuel heater Hand throttle control Hand throttle control Max. fan speed, hot climate Radiator, corrosion-protected Reversible cooling fan Reversible cooling fan and axle oil cooler

OptiShift Lock-up first gear

Keypad, background lit

Automatic Power Shift

Start interlock when gear is engaged

OPTIONAL EQUIPMENT

Electrical system

Electrical system
Anti-theft device
Emergency stop
Locking device, Tag out Lock out
Headlights, assym. left
License plate holder, lighting
Rear vision system, colour LCD monitor in the cab
Reduced function working lights, reverse gear activated
Reverse alarm audible

Reverse alarm, audible Reverse alarm, audible, multi-frequency

Reverse alarm, audible, multi-frequenc Reverse warning light, strobe lighting Side marker lamps Warning beacon LED Working lights halogen, attachments Working lights LED, attachments Working lights on cab halogen, rear LED Head Light Working lights on cab LED, rear

Working lights, on cab LED, rear Working lights, rear in grille, 2 LED lamps Working lights, front above head lamps, 2 LED lamps Taillight, LED lamp

Electrical distribution unit 24 volt

Radar detect system

Jump start connector, NATO-Type

Anchorage for Operator's manual Automatic Climate Control, ACC

ACC control panel, with Fahrenheit scale Asbestos dust protection filter

Ashtray
Cab air pre-cleaner, cyclone type

Carbon filter Cover plate, under cab

Lunch box holder

Volvo Armrest, operator's seat, left

Operator's seat, Volvo air susp, heavy-duty, high back, heated Operator's seat, (volvo air susp, heavy-duty, high back, heated Operator's seat, (air seat std) 3-point seat belt Operator's seat, (air seat std) 3-point seat belt Radio installation kit incl. 12 volt outlet, left side Radio installation kit incl. 12 volt outlet, right side Radio (with AUX, Bluetooth and USB connection)

Subwoofer
Steering wheel knob
Sun blinds, rear windows
Sun blinds, side windows

Timer cab heating Window, sliding, door Universal door/ignition key

Remote door opener

Forward view mirror Cab heater power outlet 240V

Speed limiter Brake system

Stainless steel, brake lines Hydraulic system

Separate attachment locking Hydraulic fluid, biodegradable, Volvo

Hydraulic fluid, fire-resistant Hydraulic fluid, for hot climate

External equipment
Cab ladder, rubber-suspended
Fire suppression system
Mudguards, full cover wideners and prot. Included
Tow hitch

Protective equipment

Protective equipment
Belly guard rear
Cover plate, rear frame
Cab roof, heavy-duty
Guards for front headlights
Guards for radiator grill
Guards for tail lights
Windows, side and rear guards
Windowlid guards

Windshield guard Other equipment

CE-marking Comfort Drive Control (CDC)

Secondary steering with automatic test function Sound decal, EU

Sound decal, USA

Reflecting stickers (decals), machine contour Reflecting stickers (stripes), machine contour Cab Noise reduction kit, exterior

Sign, slow moving vehicle Sign, 50 km/h **Tires** 775/65 R29

Attachments

Log grapples

Not all products are available in all markets. Under our policy of continuous improvement, we reserve the right to change specifications and design without prior notice. The illustrations do not necessarily show the standard version of the machine.

SELECTION OF VOLVO OPTIONAL EQUIPMENT

Log pusher



LED lights package



Fire suppression system



Rotating beacon LED



3-point seat belt



Radar detect system





www.volvoce.com