VOLVO CONSTRUCTION EQUIPMENT

DEMOLITION 20LUTIONS





VOLVO IS YOUR TRUSTED PARTNER FOR COMPLETE DEMOLITION SOLUTIONS.

Demolition. It is a key ingredient in progress. The deconstruction of buildings, bridges and other structures is tough, gritty work. Winning at demolition demands extreme-duty equipment, performance attachments — and a partner to back it all up, shift after shift.

Volvo delivers, with purpose-built demolition excavators, wheel loaders, haulers and more. Trusted solutions for every stage of demolition.


Volvo combines power and performance with altitude in its C-Series Ultra **High Reach (HR) excavators.** With available boom heights from **17 meters to 32 meters,** Ultra **High-Reach** models include the EC290C HR, EC360C HR, EC460C HR and EC700B HR. with robust hydraulics, **guarding packages** and ability to work various attachments from 2 to 3.5 tons.

For primary and secondary demolition jobs, Volvo has **six Standard Demolition Excavators**, the EC210C, EC240C, EC290C, EC360C, EC460C and EC700B. All models feature **heavyduty fabrication**, demolition guarding, excellent **visibility** and the industry-leading **Volvo Care Cab**.

Volvo equipment is **engineered for performance** on all types of demolition. Demolishing structures. Sorting and processing **steel beams, rebar, concrete,** wood, tile and more. **Loading** and **transportation**. Site **remediation** and finishing. Volvo takes you from first stroke to final grade with power, reliability and low cost of operation. Count on it.

Whether you're working Volvo C-Series demolition excavators, wheel loaders, mini-excavators or compact loaders, rely on clean lines of sight to the job, operator comfort and protection, and a fuel-efficient Volvo powertrain that perfectly matches engine speed with hydraulic flow to best any demolition task.





EXCAVATORS WITH REAL ALTITUDE TAME PRIMARY DEMOLITION JOBS.

Primary demolition is all about reach, power and control. Volvo's line of four Ultra High Reach (HR) excavators have booms from 17-32 meters, high-visibility cabs and smooth, confident hydraulics. Equipped with tools from 2 to 3.5 tons, they cut demolition challenges down to size.

Volvo's six Standard Demolition Excavators bring strength, quick cycles, fuel efficiency and superior protection to bear on all your other demolition tasks.

- Choices. You want the **right size machine** to handle high-reach demolition. Volvo has your needs covered with its line of Ultra **High Reach (HR)** excavators:
- EC290C HR 17 m boom
 EC360C HR 21 m boom
 EC460C HR 27 m boom
 EC700B HR 32 m boom
- Hydraulic capacity and flow to power high-reach attachments such as pulverizers, severe-duty grapples, crushers, hammers and shears.

 Maximum attachment weight ranges from 2.0 tons on the EC290C to 2.5 tons on the EC360C and EC460C, to 3.5 tons on the EC700B/C.
- The standard hydraulically tilting cabin tilts up to 30 degrees to enhance visibility and reduce operator fatigue and neck strain on high-reach jobs.

- Excellent stability and safety throughout the working envelope, thanks to a long undercarriage, extra modular counterweight, boom and arm holding valves, optional slew-reduction control, and a Total Moment Indicator that warns the operator if the machine approaches the maximum safe working load.
- Productivity-enhancing features and options include viscous-mounted and sound-dampened cab, forward and rear-view cameras, and a reversible fan to purge the coolers of dust and debris.
- Optional hydraulically variable undercarriage width for easier transport and for optimal stability.



• Easily change from demolition configuration to straight boom or regular backhoe.


30-minute quick change from demo to backhoe

Total utilization. A innovative design makes it easy to change from the Ultra High Reach boom and arm to a standard backhoe configuration or a straight boom. So your excavator will stay busy even when you don't have high-reach projects.

The Volvo hydraulic modular joint makes this quick change possible. The machine boom engages two full-length pins on the desired equipment — backhoe, straight boom or demolition boom.

A hydraulic joint secures the locking pins, and safety caps are fitted to the ends of each pin to make it ready for operation.

Volvo high-reach excavators come with both the high-reach demolition boom and a digging boom and arm for maximum versatility and uptime. A transportation cradle for both equipment options is also standard.



SECONDARY DEMOLITION, PRIME PRODUCTION.

Extreme conditions. Sharp, jagged, heavy and gritty. Few things in construction put more strain on equipment than moving, sorting, loading and processing demolition debris. Volvo Standard Demolition Excavators have the muscle and the armor to excel at all stages of demolition. You want your jobs done right, done safely and profitably. Volvo gets you there.


- Robust demolition guarding features include a frame-mounted falling object guard (FOG), bolted side impact protection system, heavy-duty, double-thickness side doors, bucket and boom cylinder guards that shield rods, cylinders and piping.
- Undercarriage protection includes full-length track-chain guards, thick
 10 mm under plating with bolt-head protection, an 8 mm swing-ring guard, and hinged service panels with recessed hinges that won't snag on debris.

To lessen the effects of dust and airborne debris, Volvo excavators have **micro-mesh screens** on the side doors and the engine cowl. An optional **reversible fan** purges the coolers of debris, enhancing uptime by reducing need to stop the machine for cleaning.

- A world-class engine and hydraulic system that perfectly matches hydraulic flow to engine speed. The system ensures hydraulic power when and where it's needed, especially on **combined** operations such as lifting and swinging.
- The Volvo quick fit makes it easy to switch demolition attachments such as hammers, grapples for sorting or feeding a crusher, shears for cutting or resizing debris, and pulverizers for processing concrete and other material. The operator can store and recall custom hydraulic flow settings from a keypad in the cab.

Key Facts -							
Standard Demolition Machines		EC210C	EC240C	EC290C	EC360C	EC460C	EC700B
Operating weight, without attachment	kg	22 700	25 900	29 700	37 960	48 000	70 000
Engine		Volvo D6E	Volvo D7E	Volvo D7E	Volvo D12D	Volvo D12D	Volvo D16E
Rated output, at	rpm (r/s)	30 (1 800)	30 (1 800)	30 (1 800)	28 (1 700)	30 (1 800)	30 (1 800)
ISO 9249/SAE J1349, net	kW (hp)	110 (150)	125 (170)	143 (195)	184 (250)	235 (320)	316 (424)
Max. torque	Nm @ rpm	735@1350	870@1800	965@1350	1475@1275	1720@1350	2250@1350
Pump type		2 x variable displacement axial piston pumps					
System pressure (attachment)	MPa	31,4 MPa (320 kg/cm²)					
w. Power Boost (attachment)	MPa	34,3 MPa (350 kg/cm²)					
Max. flow rate	I/min	2 x 200	2 x 230	2 x 250	2 x 280	2 x 345	2 x 436
Track length	mm	4 460	4 650	4 870	5 180	5 370	5 990
Track gauge	mm	2 390	2 590	2 590	2 740	2 740	3 350
Lifting capacity							
along undercarriage	t	7,1	9,1	10,8	11,3	13,8	20,0
at reach/height	m	6,0 / 1,5	6,0 / 1,5	6,0 / 1,5	7,5 / 1,5	7,5 / 1,5	7,5 / 1,5
Breakout force, SAE	kN	130,4	156,9	173,0	209,0	244,2	301,0





VOLVO DEMOLITION EXCAVATORS: POWER, PRODUCTION & SAFETY.



Tilting cab pivots up to 30 degrees for enhanced visibility and reduced fatigue on highreach jobs. Standard on Ultra High Reach (HR) models and optional on Standard Demolition Excavator models.



Innovative hydraulic modular joint uses a hydraulic lock mechanism to release digging equipment and change from high reach demolition boom to a standard backhoe configuration in less than 30 minutes. The feature greatly enhances versatility.



Bucket and boom cylinder guards protect rods, cylinders, HRVs and piping from falling objects. These steel jackets reduce the chance of machine damage and improve uptime on all types of demolition jobs.



Boom-mounted Total **Moment Indicator** provides warning if the HR excavator is approaching maximum safe load.



Volvo hydraulics are ready for a range of demolition attachments including grapples, hammers, shears and pulverizers.



Optional boom-mounted camera boosts productivity on high-reach operations.





VOLVO

Swing-ring protection guard jackets the swing ring bearing seal and grease piping from damage by rebar, timber, concrete rubble or other debris.









stability.

VOLVO MEANS RELIABLE PERFORMANCE, SAFETY AND TOTAL CUSTOMER SUPPORT.

For demolition contractors, having great iron is only part of the equation for success on the job site. Customers want more than a machine. They want support. They want solutions. They need to know their equipment — and their brand — will be there. They need to know Volvo.



• Customers rely on Volvo for equipment — and more.

- A full line of world-class construction equipment, including tracked and wheeled excavators, articulated haulers, wheel loaders, backhoe loaders, skid steers and compact wheel loaders and excavators.
- Machines engineered for durability and reliable performance. Built-in safety features like punched-plate walkways and high-capacity halogen work lights.
 Easy machine maintenance with in-cab monitoring of fluid levels, quickaccess filters and grouped grease banks.
- A global dealer network that provides superior customer service with extended warranties, preventive maintenance programs, fleet management, service contracts and more.











VOLVO'S LEADERSHIP SPANS LAND, SEA, SKY AND SPACE

As the world's largest manufacturer of 9-to 18-liter diesel engines, Volvo has unmatched expertise designing power systems that move the world. Volvo engines for Volvo Construction Equipment, Volvo Aero, Volvo Buses, Volvo Penta and Volvo Trucks define productivity and fuel economy. Our performance has been honed on land, over the sea, across the sky and into space. Leading research and development keeps all Volvo Group products at the forefront of productivity. So when we say Volvo engines are tested — and proven — you can believe it. Trust in it. It's the real advantage of Volvo Power.









Volvo Construction Equipment is different. It's designed, built and supported in a different way. That difference comes from an engineering heritage of over 170 years. A heritage of thinking first about the people who actually use the machines. About how to help them be safer, more comfortable, more productive. About the environment we all share. The result of that thinking is a growing range of machines and a global support network dedicated to helping you do more. People around the world are proud to use Volvo. And we're proud of what makes Volvo different – **More care. Built in.**



Not all products are available in all markets. Under our policy of continuous improvement, we reserve the right to change specifications and design without prior notice. The illustrations do not necessarily show the standard version of the machine.

