

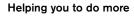
ABG9820

Volvo Tracked Pavers 3.0-16.0 m 273 kW



A passion for performance

At Volvo Construction Equipment, we're not just coming along for the ride. Developing products and services that raise productivity – we are confident we can lower costs and increase profits for industry experts. Part of the Volvo Group, we are passionate about innovative solutions to help you work smarter – not harder.



Doing more with less is a trademark of Volvo Construction Equipment. High productivity has long been married to low energy consumption, ease of use and durability. When it comes to lowering life-cycle costs, Volvo is in a class of its own.

Designed to fit your needs

There is a lot riding on creating solutions that are suited to the particular needs of different industry applications. Innovation often involves high technology – but it doesn't always have to. Some of our best ideas have been simple, based on a clear and deep understanding of our customers' working lives.





You learn a lot in 180 years

Over the years, Volvo has advanced solutions that have revolutionized the use of construction equipment. No other name speaks Safety louder than Volvo. Protecting operators, those around them and minimizing our environmental impact are traditional values that continue to shape our product design philosophy.

We're on your side

We back the Volvo brand with the best people. Volvo is truly a global enterprise, one that is on standby to support customers quickly and efficiently – wherever they are.

We have a passion for performance.













Volvo Trucks

Renault Trucks

































Volvo Penta

Volvo Financial Services

The ultimate paver for extreme paving tasks

Volvo's ABG9820 has been designed for placing all kinds of wearing, binder and base courses in large paving widths up to 16 m and thicknesses up to 500 mm. A high paving output, ample reserve power, a robust and sturdy design and Volvo's well known ease of operation are significant features of this heavy-duty paver.

Construction projects

The ABG9820 is predestined for large paving projects where a high paving rate and optimum quality of the mat is required: Motorways, main roads and highways, airfield construction, urban roads, railway tracks (hard carriageways or railway track ballast).

Excellent operating comfort

Like all Volvo ABG pavers, the ABG9820 features the latest generation of the EPM system. No other system on the market offers such intuitive operation, and extensive options for storing and analyzing machine data. The operator's platform provides excellent all-round vision and spacious leg room for the operator. Both seats can be laterally extended beyond the outer edge of the paver.





Latest generation of EPM

The Electronic Paver Management (EPM) is a well-proven serial CAN bus control system with a modern operating panel that clearly displays all paver funtions, settings and operating status.



High tractive power

Very high traction is achieved due to high static friction of the replaceable rubber track shoes. The large ground contact area, 3-point suspension and optimum weight distribution of the paver enables an efficient paving process even on bases with poor bearing capacity or on uneven ground.

Travel drive with electronic control

The electronically controlled travel drive ensures a uniform propulsion, accurate straight ahead travel, exact cornering and soft start.

0

Powerful, environmentally friendly engine

The COM III certified high performance engine provides ample reserve power for all operating conditions even at maximum paving width and under extremely high loads.



Screed technology

Both Vario and fixed screed models can be supplied as standard or high density versions. With the ABG high density screeds Volvo offers outstanding technology. Patented double tampers in combination with vibration enable the paver to achieve the highest possible degree of compaction so that the need for subsequent roller compaction can be significantly reduced.



Crawler unit with patented height adjustment system for thick lift paving

Without a great deal of conversion work, the paver is quickly adjusted for thick lift paving up to 500 mm.

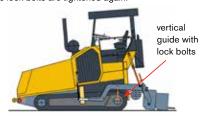
1. Normal paving position



2. The screed transport cylinders push the screed downwards and raise the rear of the paver.

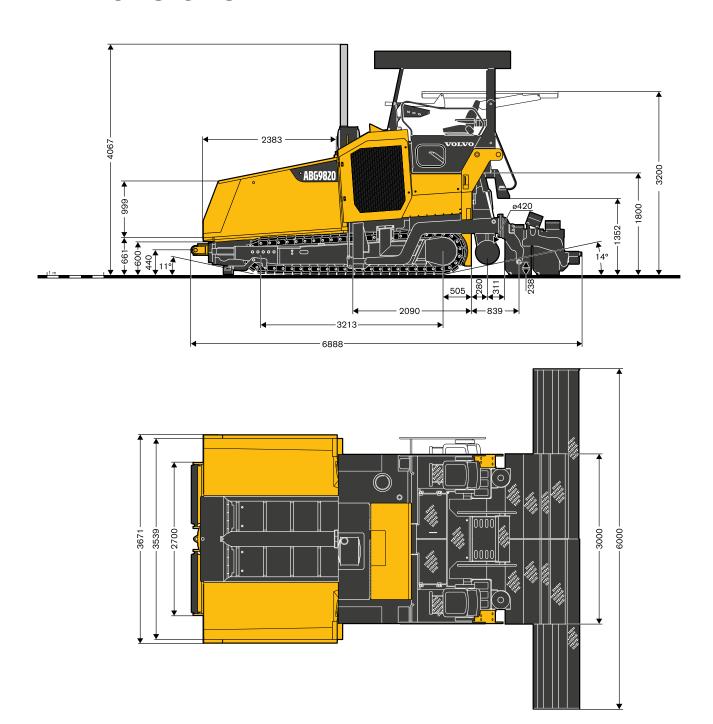


3. When the lock bolts are released, the crawler unit sinks to the ground under its own weight and the lock bolts are tightened again.





Dimensions



Screed model	Extension system	Basic width / Adjusting range	Weights (Basic screed)	Max. paving width	Weights ² (Max. screed width)	
		m	kg	m		
VB 88	Hydraulic	3.00 - 6.00	4 090	10	7 240	
VB 89	Hydraulic	3.00 - 6.00	4 460	9.00	6 890	
VDT-V 88	Hydraulic	3.00 - 6.00	4 530	9.00	7 300	
VDT-V 89	Hydraulic	3.00 - 6.00	4 830	9.00	7 560	
VDT 120	Manual	3.00	2 200	13.00	9 700	
MB 120	Manual	3.00	1 800	16.00	9 730	

¹ All weights are approximate weights without options. 2 Including auger extensions, channel plates, end gates, Towing arms rear, etc.

Specifications

SPECIFICATIONS			
Engine (Diesel)	Model		Deutz TCD2015V06 4V
	Output	kW / hp	273 / 371 @ 1 800 r/min
	Coolant		Liquid
	Fuel tank capacity	1	400
	Exhaust emission		COM III /EPA Tier III
Paving	Output (theor.) ²	t/h	1 500
	Mat thickness (max.)	mm	500
Speeds	Paving	m/min	60
	Transport	km/h	3.6
Crawler unit	Length	mm	3 200
	Width (track plates)	mm	400
Mix conveyor system	Hopper capacity	t	17.5
	Conveyors		2
	- Conveyor speed	m/min	27.1
	Augers		2
	Auger speed	1/min	117
	Auger diameter	mm	420
Electrics		V	24 V system
Transport dimensions	Width x Length x Height	mm	3 000 x 6 890 x 3 200
Weights ³	Tractor unit	kg	21 800
Sound Level	Sound Pressure Level at Driver's Ear, acc. to ISO 11201	LpA dB(A)	85 (with MB120, VDT120, VDT-V88 screeds)
	Guaranteed Sound Power Level, acc. to Directive 2000/14/EC	LwA dB(A)	109 (with MB120, VDT120 screeds) 110 (with VDT-V88 screed)

² The actual paving output depends upon the mat thickness, the paving width and paving speed and will vary according to the paving conditions prevailing on your jobsite. Please contact us and we will be pleased to assist you in calculating the paving output for your particular paving project.

Equipment

EQUIPMENT						
Standard ● Optional ○						
Partial listing of standard equipment and available options						
Deutz Diesel engine, COM IIIA/EPA Tier III	•	Mat thickness scale in inch	0			
Electronic Paver Management (EPM2)		Levelling systems	0			
Adjustable control unit		Electric switch cabinet	•			
Two seats, laterally extendable	•	Four working lights				
Deluxe seats with heating		Sound insulation	•			
Railings with seat console	•	Anti-Vandal kit				
Canopy	•	Battery master switch				
Electronic drive control	•	Two external control panels for the paving screed				
Lifetime lubricated crawler track rollers		Tool kit	•			
Forged and hardened crawler track links		Central lubrication	•			
Automatic crawler track tensioner		Xenon floodlighting	0			
Large truck buffer rollers	•	Two additional lights (rear)				
Four individual hydrostatic drives for conveyors and		Working lights with magnetic base	0			
augers		Two additional lateral gas bottle holders	0			
Proportional USS auger control according to material		Warning beacon	0			
requirements		Auxiliary control panel	•			
Reversible direction of auger rotation	•	Additional sockets 230V	0			
Screed lock		Emulsions spraying system	0			
Screed anti-climbing lock		Heavy-duty spray cleaning gun	0			
Screed tensioning device for fixed screeds		Fuel transfer pump	0			
Screed assist		Sign plates USA	0			
Screed load device		Special paintwork (according to RAL color code,	0			
Screed spacer blocks, 50 mm		excluding metallic paintwork)				
Hydraulic auger height adjustment	•	Biodegradeable hydraulic oil	0			

Not all products are available in all markets. Under our policy of continuous improvement, we reserve the right to change specifications and design without prior notice. The illustrations do not necessarily show the standard version of the machine.

³ All weights are approximate weights without options.

