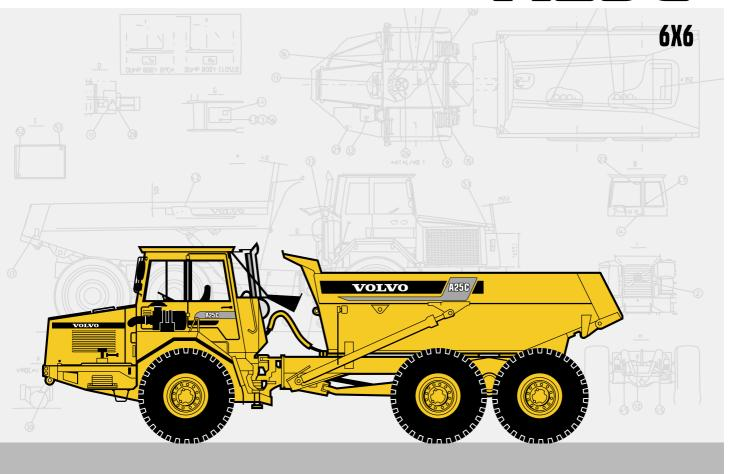
VOLVO ARTICULATED HAULER

A25C



- Engine output SAE J1349: Net 187 kW (251 hp) Gross 190 kW (255 hp)
- Body volume:
 13,5 m³ (17.7 yd³)
- Load capacity: 22,5 t (25 sh tn)
- Volvo low emission directinjected, turbocharged, intercooled high performance diesel engine.
- Fully automatic powershift transmission, electronically controlled.
- Drop box with longitudinal differential lock and high and low gear ranges.
- Hydraulic retarder as standard.

- 100% lock-up differential locks.
 One longitudinal and three transverse diff-locks.
- Front axle with three-point suspension and effective shock absorption.
- Volvo terrain bogie, individually oscillating axles and high ground clearance.
- Load and dump brake.
- · Low interior noise level.
- · Adjustable steering wheel.





ENGINE

Volvo 6-cylinder, in-line, turbocharged, direct-injected, intercooled, 4-cycle low emission diesel engine with overhead valves and wet replaceable cylinder linings. Meets 88/77/EEC and California off-road regulation 1996.

Fan: Hydrostatic driven, thermostatically controlled radiator fan consuming power only when needed.

Make Model Max power at SAE J1349 Gross Flywheel power at SAE J1349 Net DIN 6271* Max tourqe at SAE J1349 Gross SAE J1349 Gross SAE J1349 Net DIN 6271** Displacement total Bore Stroke	Volvo TD73 KCE 40 r/s (2400 r/min) 190 kW (255 hp) 40 r/s (2400 r/min) 187 kW (251 hp) 187 kW (251 hp) 20 r/s (1200 r/min) 1090 Nm (804 lbf ft) 1080 Nm (796 lbf ft) 1080 Nm (796 lbf ft) 6,73 I (411 in³) 105 mm (4.1 in) 130 mm (5.1 in)

- *) with fan at normal speed. With fan operating at full speed the flywheel power is 174 kW (233 hp) which corresponds to DIN 70020.
- **) with fan at normal speed. With fan operating at full speed the maximum tourqe is 970 Nm, which corresponds to DIN 70020.



ELECTRICAL SYSTEM

Voltage	24 V
Battery capacity	2x135 Ah
Alternator	
Starter motor	5 kW (6.7 hp)



SERVICE CAPACITIES

Crankcase Fuel tank. Cooling system Transmission total Drop box Front axle First bogie axle. Second bogie axle Brake hydraulics Hydraulic system	24 I (6.3 US gal) 280 I (74.0 US gal) 37 I (9.8 US gal) 16 I (4.2 US gal) 6 I (1.6 US gal) 27 I (7.1 US gal) 28 I (7.4 US gal) 27 I (7.1 US gal) 2 I (0.5 US gal) 180 I (47.6 US gal)
Hydraulic system	180 I (47.6 US gal) 155 I (41 US gal)



DRIVETRAIN

Torque converter: Single stage with free wheeling stator and automatic lock-up in all gears.

Transmission: Electronically controlled, fully automatic planetary transmission with 5 gears forward and 1 in reverse.

Drop box: Volvo with 2-stage design, power take-off and differential with lock-up function.

Axles: Volvo. 6-wheel drive. All axles have transversal difflocks with 100% lock-up and fully floating axle shafts with planetary type hub reductions.

Differential locks: One longitudinal and three transverse. All with 100% lock-up.

Torque converter	2,4:1
Transmission	Volvo PT 1051 (5HP 500)
Drop box	Volvo FL 652
Axles	Volvo AH 54

Speeds with tires 23.5R25

Low gear, forward 1 2 3 4 5 *	6 km/h (3.7 mile/h) 10 km/h (5.6 mile/h) 17 km/h (10.6 mile/h) 24 km/h (14.9 mile/h) 34 km/h (21.1 mile/h)
High gear, forward 1 2 3 4 5 **	9 km/h (5.6 mile/h) 15 km/h (9.3 mile/h) 26 km/h (16.2 mile/h) 37 km/h (23.0 mile/h) 52 km/h (32.3 mile/h)
Low gear, reverse 1 ***	7 km/h (4.3 mile/h)
High gear, reverse 1 ****	11 km/h (6.8 mile/h)
with tires 20.5R25: * ** *** ***	32 km/h (19.9 mile/h) 48 km/h (29.8 mile/h) 6 km/h (3.7 mile/h) 10 km/h (6.2 mile/h)



SUSPENSION

Volvo suspension system. Totally maintenance-free.

Front axle: Two rubber springs with bottoming absorption on each side. Stabilizer. Two shock absorbers on each side. The front axle is suspended at three points, which results in oscillating needed in rough terrain.

Bogie: Volvo's unique terrain bogie, which permits individual oscillation between the axles.



BRAKE SYSTEM

Dual circuit system with air-hydraulic disc brakes. Comply with ISO 3450 and SAE J1473 at total machine weight.

Circuit Division: One circuit for front axle and one for bogie axles.

Parking brake: Spring-applied, air-released disc brake on the propeller shaft, designed to hold a loaded machine on a grade up to 18%. When the parking brake is applied, the longitudinal differential is locked.

Load and dump brake: With the engine running, the service brake on the bogie axles is applied together with the parking brake.

Compressor: Gear-driven by engine transmission.

Exhaust brake: Standard.

Retarder: Hydraulic, integrated in transmission as standard. Infinitely variable with the retarder pedal or full effect applied-via the service brake pedal.

For retarding capability incl. retarder, exhaust brake and engine, see graph on page 4.



HYDRAULIC SYSTEM

Pumps: Three engine-dependent, variable piston pumps mounted on flywheel power take-offs. One unused power take-off available.

Ground-dependent hydraulic pump for supplementary steering mounted on the drop box.

Filtration: Through two paper filters with magnetic cores.

Pump capacity per pump



CAB

Volvo cab, tested and approved according to ROPS standard ISO/3471 and SAE J1040/APR88.

Mounted on rubber pads which effectively reduce vibrations. Adjustable steering wheel.

Radio/ Contronic console in ceiling.

Heater and defroster: Filtered air and pressurized cab. Three speed fan.

Operator's seat: Ergonomically designed and adjustable operator's seat with flameproof upholstery.

Retractable seat belt. **Trainer seat:** Option.

Number of exits 2 Internal sound level, according to ISO 6394 and

at max speed 78 dB (A)



STEERING SYSTEM

Hydromechanical articulated steering with mechanical feedback. 3,4 lock-to-lock turns.

Cylinders: Two double-acting steering cylinders.

Supplementary steering: Complies with ISO 5010 standard

at total machine weight. Steering angle: ± 45°



BODY

Body: Hardened and tempered steel body with high impact strength.

Cylinders: Two single stage double-acting hoist cylinders.

Body, plate thickness

Front 8 mm (0.31 in)
Sides 12 mm (0.47 in)
Bottom/chute 14 mm (0.55 in)



WFIGHTS

Operating weight includes all fluids and operator. Standard machine.

Operating weight with 23.5R25 tires:

Front	9040 kg
Rear	8730 kg
Total	17770 kg
Payload	22500 kg
Total weight	J
Front	11500 kg
Rear	28770 kg
Total	40270 kg

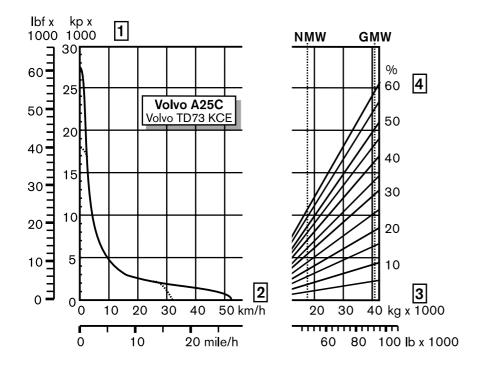
A25C with 20.5R25 tyres, subtract 200 kg (440 lb) per axle.



GROUND PRESSURE

At 15% sinkage of unloaded radius and specified weights.

With tires	20.5R25	23.5R25		
Unloaded				
Front	110 kPa (15.9 psi)	91 kPa (13.2 psi)		
Rear	52 kPa (7.5 psi)	44 kPa (6.4 psi)		
Loaded				
Front	141 kPa (20.4 psi)	116 kPa (16.8 psi)		
Rear	177 kPa (25.7 psi)	145 kPa (21.0 psi)		

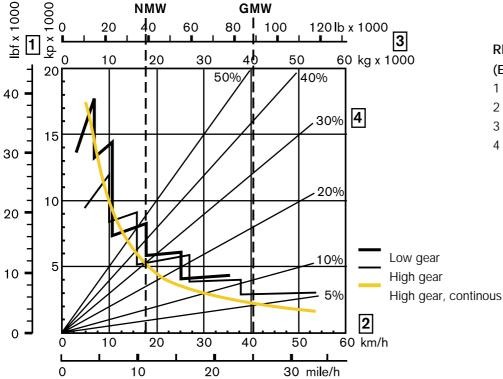


RIMPULL

- Rimpull in kp (lbf) 1
- 2 Speed in km/h (mile/h)
- 3 Machine weight in kg (lb)
- 4 Grade in % + rolling resistance in %.

RETARDATION PERFORMANCE (Exhaust brake and retarder)

- Braking effort in kp (lbf) 1
- Speed in km/h (mile/h)
- 3 Machine weight in kg (lb)
- Grade in % rolling resistance in %



GMW

NMW

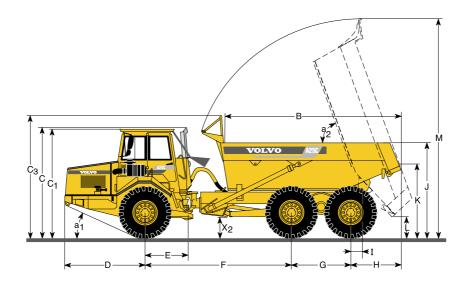
INSTRUCTIONS

Diagonal lines represent total resistance (grade % plus rolling resistance %).

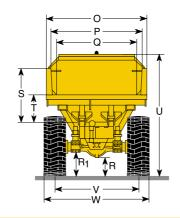
Charts based on 0% rolling resistance, standard tyres and gearing, unless otherwise stated.

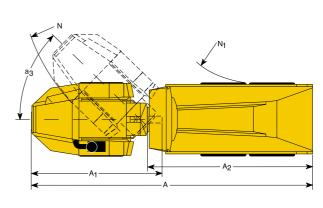
In the retardation chart the diagonal lines represent the "total resistance" as well (here in downhill grades it is the total extra pushing force), which is the grade in % minus the rolling resistance in %.

- A. Find the diagonal line with the appropriate total resistance on the right-hand edge of the chart.
- В. Follow the diagonal line downward until it intersects the actual machine weight line, NMW or GMW.
- C. Draw a new line horizontally to the left from the point of intersection until the new line intersects the rimpull or retardation curve.
- D. Read down for vehicle speed.









DIMENSIONS Volvo A25C 6x6 (unloaded with 23.5R25 tires)

Α	9675 mm (31'9")	Ε	1200 mm (3'11")	N	7850 mm (25'9'')	V	2150 mm (7'6")
A_1	4495 mm (14'9")	F	4165 mm (13'8")	N_1	4250 mm (13'11")	W	2795 mm (9'2")
A_2	5710 mm (18'9")	G	1670 mm (5'6")	o'	2500 mm (8'2")	Χ	480 mm (1'7")
В	5000 mm (16'5")	Н	1425 mm (4'8")	Р	2300 mm (7'7")	X ₁	610 mm (2')
С	3285 mm (10'9")	1	385 mm (1'3")	Q	2100 mm (6'11'')	X ₂	660 mm (2'2")
C_1	3210 mm (10'6")	J	2780 mm (9'1")	R	520 mm (1'8")	Ϋ́	2150 mm (7'6")
C_2	1320 mm (4'4")	K	2150 mm (7'1")	R ₁	620 mm (2')	Z	2795 mm (9'2")
C_3	3571 mm (11'9") with	L	640 mm (2'1")	s'	1340 mm (4'5")	a ₁	26°
opti	onal spillguard in upright	M	6400 mm (21')	T	710 mm (2'4")	a ₂	70°
posi	tion			U	2995 mm (9'10")	a ₃	45°
D.	2415 mm (7'11")					3	

DIMENSIONS Volvo A25C 6x6 (Unloaded with 20.5R25 tires)

	9675 mm (31'9") 4495 mm (14'9") 5710 mm (18'3") 5000 mm (16'5") 3225 mm (10'7") 3150 mm (10'4") 1320 mm (4'4") 3271 mm (11'7") with	D E F G H I J K L	2415 mm (7'11") 1200 mm (3'11") 4165 mm (13'8") 1670 mm (5'6") 1425 mm (4'8") 385 mm (1'3") 2720 mm (8'11") 2090 mm (6'10") 580 mm (1'11")	N N1 O P Q R R1 S	7850 mm (25'9") 4250 mm (13'11") 2500 mm (8'2") 2300 mm (7'7") 2100 mm (6'11") 460 mm (1'6") 560 mm (1'10") 1340 mm (4'5") 710 mm (2'4")	V W X X ₁ X ₂ Y Z a ₁ a ₂	1930 mm (6'4") 2490 mm (8'2") 420 mm (1'5") 550 mm (1'10") 600 mm (2') 1930 mm (6'4") 2490 mm (8'2") 24,5° 70°
positi		M	6350 mm (20'10'')	Ü	2945 mm (9'8")	a ₂	45°

LOAD CAPACITY (Body volumes according to SAE 2:1)

With underhung tailgate (optional)

With over- and underhung tailgate (optional)

STANDARD EQUIPMENT

Safety

ROPS cab

Anti-slip material on hood and fenders

Ergonomically designed and ajustable operator's seat with retractable seat belt

Hazard flashers

Horn

Protective grille for rear window

Rear-view mirrors

Seat belt

Secondary steering

Speedometer

Steering joint locking assembly Windshield wipers with interval

Windshield washers

Comfort

Adjustable steering wheel Ashtrav

Cab heater with filtered fresh air and defroster

Cigarette lighter

Cup holder

Ergonomically designed and adjustable operator's seat

Radio/Contronic console in ceiling Sun-visor

Tinted glass

Engine

Exhaust brake Intercooler

Low emission engine

Oil drainage hose

Preheating

Turbocharger

Electrical system

Alternator

Battery disconnect switch Electrical outlet

Gauges for:

- Air pressure
- · Engine temperature
- · Engine revolutions
- Fuel
- Hours
- · Transmission oil temperature Lights.
- · Headlights, main/dipped
- Parking lights
- · Direction indicators
- · Rear lights
- · Back-up lights
- Brake lights
- · Cab lighting
- · Instrument lighting
- · Control panel lighting Pilot lamps for:
- Exhaust brake
- · Direction indicators
- · Front axle diff-lock
- · Longitudinal diff-lock
- Lights
- Main beam
- · Preheating
- · High/low gear

Warning lamps for:

- · Air cleaner, engine
- · Battery charging
- Body up
- · Brake pressure
- · Brake failure
- · Engine oil pressure
- Engine overspeed
- Engine-dependent steering pump
- Ground-dependent steering pump
- · Hydraulic oil level
- Parking brake
- · Transmission temperature

Central warning:

- · Air cleaner, engine
- · Air pressure
- · Battery charging
- Brake failure
- · Engine oil pressure
- Engine overspeed
- Engine temperature
- · Hydraulic oil level
- · Steering function

Drivetrain

Torque converter with automatic lock-up

Automatic transmission

Hydraulic variable retarder Drop box with high/low gear Longitudinal diff-lock

Differential lock front axle Differentiel lock first bogie axle

Differential lock second bogie axle

Brakes

Air-hydraulic disc brakes Two circuits

Parking brake on all wheels Retarder activation in brake pedal Load and dump brake

Body

Body with exhaust ducts

Tires 23.5R25

OPTIONAL EQUIPMENT

Service and Maintenance

Tool kit with tyre inflation unit Tool box

Engine Extra fuel filter Oil-bath air cleaner Coolant filter

Central lubrication

Electrical

Work lights, roof mounted Rotating beacon with collapsible Side direction indicators Headlights for left-hand traffic

Cab

Air conditioning Airsuspended electrically heated operator's seat Contronic display Electrically heated rear-view mirrors Extra seat for trainer Radio Kit for radio installation Speedometer, miles

Tachograph (Europe)

Safety

Overhead guard, FOPS Fire-extinguisher and first aid cushion

External

Brake protection, front axle Mudguard wideners, front, 2,7 m Rear mudflaps, 2,7 m

Body

Body heating Overhung tailgate, wire Overhung tailgate, link Underhung tailgate Wear plates, separate delivery Upper side extensions, 200 mm Extra front spill guard

Tyres 20.5R25

Other

Synthetic hydraulic oil (biologically degradeable) Towing hitch

Under our policy of continual product improvement, we reserve the right to change specifications and design without prior notice. The illustrations do not necessarily show the standard version of the machine.

